

2014 CRUISERS

explore.




This book is for boaters. For dreamers. And for doers. For those whose hearts beat faster just a little, whose breathing quickens just a little, thinking about being out there.

Out there, time slows. Pressures evaporate. Memories grow. Out there, you find life. Or rather, life finds you.

Call it a passion. An obsession. A yearning. But if you're holding this book and longing for what it represents, then you know. Deep within your being, you know.

The people who build Four Winns® cruisers understand this. Out there, typical will never do. Detailed craftsmanship. Choice materials. Designed elegance. You're about to experience the best we've ever offered.

Because that's what it takes to fully savor being out there. We understand.



elegance










We've translated our heart and soul into images and words. We hope it inspires.

To fully appreciate all that we've put into the Four Winns cruiser line, visit your Four Winns Cruiser Dealer.

There, you can touch, sense and enjoy.

CONTENTS	V475	V435	V375	V355	V335	V3O5	V275	DETAILS	
	04	10	16	20	24	28	32	36	







Volvo Penta™ IPS Joystick

Cockpit air conditioning/heating

Refreshment center with ice maker and refrigerator

Power helm seat with individual bolsters

Windlass with stainless steel anchor

Remote control spotlight

Deck sunpads with headrests and cabana top

LOA: 49'4"/15.03 m

Beam: 14'0"/4.27 m

Fuel Capacity: 380 gal/1,438 liters

Deadrise: 19°

Draft-static: 43"/109 cm

Max. Capacity: Yacht

Approx. Boat & Engine Weight: 30,000 lbs/13,600kg







Multi-zone cabin air conditioning/ heating
Three TVs in living area

Bose® surround sound system

Microwave, coffee maker, stove

Full-size refrigerator

Central vacuum system

Sliding acrylic door with screen

Main salon | settee converts to berth | galley | main salon with view of mid-cabin











Inner spring mattress, forward stateroom
Pocket-style door, forward stateroom
Separate shower/head, forward stateroom
Private stateroom aft with dedicated head
Mid-cabin bunks convert to full-width bed
Optional washer/dryer

Forward private stateroom | master head | master shower | mid-cabin | mid-cabin washer/dryer/storage | mid-cabin head/shower











Volvo Penta™ IPS Joystick

Electric hardtop with walk-thru

Cockpit grill, refrigerator and ice maker

Power helm seat with individual bolsters

Deck sunpads with headrests and cabana top

Remote control spotlight

Shore power Cablemaster™ system

LOA: 43'6"/13.3 m

Beam: 13'4"/4.07 m

Fuel Capacity: 300 gal/1,130 liters

Deadrise: 19°

Draft-static: 44"/112 cm

Max. Capacity: Yacht

Approx. Boat & Engine Weight: 26,000 lbs/12,700 kg







Overhead skylights and large hull windows

Multi-zone cabin air conditioning/heating

Three TVs in living area

Bose® surround sound system

Microwave, coffee maker, stove

Full-size sofa converts to berth

Central vacuum system

Removable carpet over fiberglass liner

Salon and galley | salon seating | private State Room with pocket doors | galley





Inner spring mattress forward with adjustable headrest

Cedar-lined hanging locker

Dual access to forward head

Atrium skylight with privacy shade

Sliding mid-cabin pocket doors, optional

Separate head/shower, mid-cabin, optional

Forward private stateroom | mid-cabin | stateroom entertainment | master head













Standard hardtop with camper canvas

Electronic shift and throttle controls Available with Volvo Penta™ Joystick or MerCruiser Axius™

Transom lounge seat

Deck sunpads

Cockpit ice maker or refrigerator

Generator

LOA: 37'0"/ 11.28 m

Beam: 12'0"/ 3.66 m

Fuel Capacity: 230 gal/871 liters

Deadrise: 19°

Draft-Drive Down: 40"/102 cm

Max. Capacity: Yacht

Approx. Boat & Engine Weight: 14,710 – 16,750 lbs 6,670 – 7,600 kg





Sliding cabin door with screen

Inner spring mattress, forward Dual stereo systems

Central vacuum system

Air conditioning/heating Removable carpet over fiberglass

Optional private staterooms

Forward berth main salon | galley | main salon and mid-cabin | head with separate shower







Standard hardtop with camper canvas

Stainless steel windshield header

Available with Volvo Penta™ Joystick or

MerCruiser Axius™

Transom lounge seat

Generator

Electronic shift and throttle controls

Deck sunpads

Cockpit ice maker or refrigerator

LOA: 35'0"/10.67 m

Beam: 11'6"/3.51 m

Fuel Capacity: 200 gal/757 liters

Deadrise: 19°

Draft-Drive Down: 40"/102 cm

Max. Capacity: Yacht

Approx. Boat & Engine Weight: 13,300 - 13,850 lbs

6,030 - 6,280 kg





Sliding cabin door with screen

Inner spring mattress, forward

Optional private stateroom

Dual stereo systems

Central vacuum system

Cedar-lined lockers

Removable carpet over fiberglass

Air conditioning/heating

Forward berth and main salon | galley | salon sofa | mid-cabin seating | head with shower









Available with Volvo Penta™ Joystick or MerCruiser Axius™ Spotlight

Deck sunpads

Cockpit ice maker or refrigerator

Standard hardtop with camper canvas

Stainless steel windshield header

Electronic shift and throttle controls

Generator

LOA: 33'0"/10.1 m

Beam: 10'9"/3.28 m

Fuel Capacity: 170 gal/644 liters

Deadrise: 19°

Draft Down: 38"/97 cm

Max. Capacity: Yacht

Approx. Boat & Engine Weight: 11,900 – 12,350 lbs 5,400 – 5,600 kg





Sliding cabin door with screen Forward inner spring mattress

Removable cabin carpet

Cedar-lined locker Optional private stateroom

Flatscreen TV

Hatches with built-in screens and privacy shades

Air conditioning/heating

Forward berth and main salon | galley | main salon dining table | main salon mid-cabin | head/shower









Radar arch with camper canvas

Cockpit galley with refrigerator, stove and optional grill

Rear seating converts to sunpad

Available with Volvo Penta<sup>™</sup> Joystick or MerCruiser Axius<sup>™</sup>

Available with cockpit air conditioning

LOA: 30'5"/9.27 m

Beam: 10'2"/3.10 m


Fuel Capacity: 120 gal/454 liters

Deadrise: 18°

Draft Down: 40"/102 cm

Max. Capacity: Yacht

Approx. Boat & Engine Weight: 10,300 – 10,800 lbs 4,670 – 4,900 kg







Forward berth with adjustable headrest
Galley with stove, sink and refrigerator
Dinette converts to full-width lounge
Queen inner spring mattress, mid-cabin
Sleeping accommodations for 6 people
Optional private stateroom, aft
Large hullside windows

Forward berth and main salon | breakfast galley | salon dinette converted to berth | mid cabin | head/shower





Stable-Vee® Hull

Port lights

Extra-large curved hull windows

Double-wide helm

Fiberglass liner

Cockpit galley

Stern seating converts to sunpad

LOA: 28'0"/8.53 m

Beam: 9'2"/2.79 m

Fuel Capacity: 85 gal/322 liters

Deadrise: 18°

Draft Down: 39"/99 cm

Max. Capacity: Yacht

Approx. Boat & Engine Weight: 7,310 – 7630 lbs 3,320 – 3,460 kg











Choice of cabinetry wood, dark cherry or light maple

Oversized mid cabin berth

Flooring, carpet, lay-in

Dinette converts to berth

Fiberglass enclosed stand-up head

Galley with solid surface countertop

Optional wood accent package

Forward berth and main salon | breakfast galley | dinette converted to berth | mid cabin | head/shower









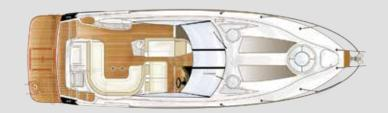














Standard Floor Plan











with Fixed Bed


























# COMFORT, STYLE & VALUE



#### DOCKING MADE EASY

Joystick piloting is now available on a variety of the Four Winns® models as standard or optional equipment. This powerful technology is designed to solve boating's biggest challenge — docking — by letting you move the boat sideways, at an angle or in a circle, all with a simple twist of the wrist.

For more information, visit www.joystickboatcontrol.com or www.volvopenta.com.





Midnight Interior Décor Package

### **BEDDING SELECTION**

Choose the Neutral or Midnight interior package to give your V-series cabin interior a tasteful, timeless ambience.

#### **CUSTOM COLORS**

Depending on model, your gel color selections may include all-white or optional two-tone, Classic Color Band or Tri-Tone (ask your Dealer for applicable options).

#### CLASSIC COLOR BAND (OPTION)







#### GEL STRIPE COLOR

Tape or gel accent stripes are also available; availability varies by model.









RATTAN STEEL GRAY

CANVAS TOPS

A custom-fit, color-matched Sunbrella® cockpit cover (305–375) and Camper Canvas cover (305-475) protects your investment and helps you make the most of your time on the water.

		ı				ı	
MODELS	V475	V435	V375	V355	V335	V305	V275
HULL AND DECK							
Anchor line locker, w/access lid	-	-	STD	STD	STD	STD	STD
Anchor, with rope and chain	-	-	-	-	-	-	OPT
Anchor line locker, w/access lid, anchor washdown	STD	STD	-	-	-	-	-
Arch, fiberglass	-	-	-	-	-	STD	OPT
Bow rails, high profile, welded one-piece	-	-	-	-	-	STD	STD
Bow rails, high profile, welded one-piece, stainless steel w/intermediate lifeline	STD	STD	STD	STD	STD	-	-
Bow thruster (N/A with Joystick or AXIUS*)	-	-	-	-	-	OPT	OPT
Deck hatch(es) w/screens	STD						
Dockside power with Cablemaster	STD	STD	-	-	-	-	-
Flag pole and holder (flag not included)	OPT	OPT	OPT	OPT	OPT	-	-
Fiberglass stringers	STD						
Gel scheme, all white	STD						
Gel scheme, Classic Color Band, choice of colors	OPT						
Gel scheme, accent stripe: choice of colors	STD						
Gel scheme, Tri-tone	OPT	-	OPT	OPT	OPT	-	-
Gel scheme, Two-tone	OPT	-	OPT	OPT	OPT	-	-
Hardtop, cabana with multi-color lighting	-	-	STD	STD	STD	-	-
Hard top, fully enclosed w/walk-thru foredeck access	STD	-	-	-	-	-	-
Hard top, fully enclosed w/walk-thru foredeck access and power sunroof	-	STD	-	-	-	-	=
Light, spot/flood, remote	STD	STD	STD	STD	STD	OPT	OPT
Meets applicable USCG & Canadian Regs; NMMA Certified using ABYC Stds.	STD						
Port lites, extra large curved hull windows	-	STD	-	-	-	STD	STD
Port lites, stainless steel, opening w/screens	STD	-	STD	STD	STD	-	-
Shower, aft, hot/cold	STD	STD	STD	STD	STD	STD	OPT
Skylights (2)	STD	STD	-	-	-	STD	STD
Skylights, atrium style, forward stateroom	-	STD	-	-	-	-	-
Stable-Vee® hull	-	-	STD	STD	STD	STD	STD
Sunpads, deck	STD	STD	STD	STD	STD	OPT	OPT
Swim platform, aft, courtesy lights, blue	STD	STD	STD	STD	STD	STD	-
Swim platform, chocks	OPT	OPT	-	-	-	-	-
Swim platform, flexiteek	OPT	OPT	OPT	OPT	OPT	-	-
Swim platform, hydraulic lift	OPT	OPT	-	-	-	-	-
Swim platform, ladders, angled, deep-reach, hidden with wide step-pads	STD						

MODELS	V475	V435	V375	V355	V335	V305	V275
Swim platform lounge	-	STD	STD	STD	STD	STD	STD
Swim platform mat, tan or gray	-	-	-	-	-	STD	OPT
Swim platform, rail system (rails and mounts)	-	-	OPT	OPT	OPT	-	-
Swim platform, real teak	ОРТ	OPT	OPT	OPT	OPT	OPT	OPT
Table with mount, transom	OPT	OPT	-	-	-	-	-
Table, teak with mount, transom	ОРТ	OPT	-	-	-	-	-
Transom grill, electric	STD	STD	STD	STD	STD	-	-
Trim tabs	STD						
Underwater lighting	OPT						
Windlass, with rope, chain and anchor (Stainless anchor 435 and 475)	STD	STD	STD	STD	STD	ОРТ	OPT
Windshield header, stainless steel	-	-	STD	STD	STD	STD	STD
Windshield with walk-thru	STD						
Windshield Wiper (s)	STD	STD	STD	STD	STD	STD	OPT
COCKPIT							
Air conditioning, cockpit	STD	OPT	-	-	-	OPT	-
Aquaflex <sup>™</sup> white vinyl w/Silvertex <sup>™</sup> color vinyl	STD						
Courtesy lights, blue	STD						
Engine hatch, electric lift	STD						
Fiberglass liner, self-bailing	STD						
Flooring, carpet, lay-in	STD	STD	STD	STD	STD	STD	OPT
Flooring, flexiteek	OPT	OPT	OPT	OPT	OPT	-	-
Flooring, real teak	OPT	OPT	OPT	OPT	OPT	-	-
Florentine cockpit	OPT						
Hardtop, windshield shade	STD	STD	-	-	-	-	-
Pillows, cockpit (2)	OPT						
Port dinette, converts to lounge	STD	-	-	-	-	-	-
Port side lounge	STD	-	STD	STD	STD	STD	STD
Refreshment center	-	-	-	-	-	-	STD
Refreshment/Galley, stove, single burner	-	-	-	-	-	-	OPT
Refreshment/Galley, grill, electric	-	-	-	-	-	OPT	OPT
Refreshment/Galley, solid surface countertop	-	-	-	-	-	-	ОРТ
Refreshment/Galley, solid surface countertop and refrigerator	-	-	-	-	-	STD	-
Refreshment/Galley, solid surface countertop, icemaker or refrigerator	-	-	STD	STD	STD	-	-
Refreshment/Galley, solid surface countertop, icemaker and refrigerator	STD	STD	-	_	-	-	-

MODELS	V475	V435	V375	V355	V335	V305	V275
Refreshment/Galley, refrigerator	-	-	-	-	-	STD	OPT
Seating, aft, fill-in cushions	-	STD	STD	STD	STD	-	-
Seating, double wide helm	-	-	-	-	-	-	STD
Seating, double wide helm w/flip-up bolsters	-	-	STD	STD	STD	STD	-
Seating, double wide helm w/flip-up bolsters, power adjustable driver	STD	STD	STD	-	-	-	-
Ship's bell	STD	STD	-	-	-	-	-
Storage, under seats	STD	STD	STD	STD	STD	STD	STD
Table, teak	-	-	OPT	OPT	OPT	-	-
Table with mount	STD	STD	STD	STD	STD	STD	OP.
Table, wood w/high gloss finish (2)	STD	STD	-	-	-	-	-
Trash receptacle(s)	STD	STD	STD	STD	STD	STD	STE
HELM							
Autopilot, ST70 Smartpilot (requires nav package)	NAV. PKG.	OPT	-	-	-	-	-
Camera, night vision (requires nav package)	OPT	OPT	-	-	-	-	-
Compass	STD	STD	STD	STD	STD	STD	OP.
Controls, dual binnacle, electronic	STD	STD	STD	STD	STD	-	-
Controls, Joystick or AXIUS®	STD	STD	OPT	OPT	OPT	OPT	-
GPS/plotter/depth sounder, Garmin® 740s	-	-	-	-	-	-	OP
Helm cover, canvas	STD	STD	STD	STD	STD	-	-
Instrumentation, Faria®, fog-resistant	-	-	STD	STD	STD	STD	STI
Instrumentation, Volvo Penta® Electronic Vessel Control	STD	STD	-	-	_	-	-
Navigation Package	OPT	OPT	OPT	OPT	OPT	OPT	-
Radar, Garmin® 18 HD	-	-	-	-	-	-	OP
Rich, hand-fitted top-stitched upholstery	STD	STD	-	-	-	STD	STI
Steering wheel, upgraded, deluxe, tilt	STD	STD	STD	STD	STD	STD	STE
VHF radio, Garmin® VHF 100	NAV. PKG.	NAV. PKG.	NAV. PKG.	NAV. PKG.	NAV. PKG.	NAV. PKG.	OP
ENTERTAINMENT							
Bose® surround sound system	STD	STD	-	-	-	-	-
iPod <sup>®</sup> -ready/MP3 ports, cabin and helm	STD	STD	STD	STD	STD	STD	STI
Premium sound system	STD	STD	STD	STD	STD	STD	OP.
Satellite TV system, KVH	OPT	OPT	-	-	-	-	-
Stereo remote at helm	STD	STD	STD	STD	STD	STD	STI
Stereo remote with display at transom	STD	STD	OPT	OPT	OPT	-	-
Stereo, Sony® AM/FM/CD Player	STD	STD	STD	STD	STD	STD	STI

MODELS	V475	V435	V375	V355	V335	V305	V275
Transom speakers (2)	STD	STD	-	-	-	-	-
TV, flatscreen, cockpit	-	-	OPT	OPT	OPT	OPT	OPT
TV, flatscreen, cockpit (port dash)	OPT	-	-	-	-	-	_
TV, flatscreen, cockpit (refreshment center)	OPT	-	-	-	-	-	-
TV, flatscreen with DVD player (mid-cabin)	STD	-	OPT	OPT	OPT	OPT	-
TV, flatscreen with DVD player (cabin/salon)	STD	STD	STD	STD	STD	OPT	OPT
TV, flatscreen with DVD player (forward cabin)	STD	STD	-	-	-	-	-
CABIN							
Air conditioning/heating	STD	STD	STD	STD	STD	OPT	OPT
Bamboo accent package	-	=	-	-	-	OPT	OPT
Cabin door, acrylic with screen (door only V275)	STD						
Cabinetry wood choice, dark cherry or light maple	STD						
Central vacuum	STD	STD	STD	OPT	-	-	-
CO (carbon monoxide) monitors	STD						
Fiberglass liner	STD						
Flooring, carpet, lay-in	STD	STD	STD	STD	STD	STD	OPT
Flooring, true hardwood	OPT	OPT	OPT	OPT	OPT	-	-
Head liner, easy clean	STD						
Interior decor choices: neutral or midnight	STD						
Pillow package	STD	STD	STD	STD	STD	OPT	OPT
Private stateroom, aft	-	-	OPT	-	-	OPT	OPT
Private stateroom, aft, includes separate head and shower	STD	OPT	-	-	-	-	-
Private stateroom, forward, includes flatscreen TV	STD	STD	OPT	OPT	OPT	-	-
Storage, overhead, under seat	STD						
Washer/dryer combination	OPT	OPT	-	-	-	-	-
GALLEY							
Coffee maker	STD	STD	STD	STD	STD	OPT	-
Countertop, solid surface, with sink and cover/cutting board	STD						
Flooring, true hardwood	STD	STD	STD	STD	STD	-	-
Galley, swing-out bar	-	OPT	-	-	-	-	-
Microwave	STD	STD	STD	STD	STD	OPT	OPT
Microwave/convection, 110 VAC	STD	-	-	-	-	-	-
Refrigerator/freezer (separate units 435)	STD	-	STD	STD	STD	STD	OPT
Stove, electric, flush-mounted	STD	STD	STD	STD	STD	STD	OPT

For a complete list of standards and options, please visit www.fourwinns.com or your local Four Winns® professional marine retailer. Please note that some standards and options, primarily electronics, are not available outside
North America. Please check with your Four Winns® professional marine dealer for complete details.

MODELS	V475	V435	V375	V355	V335	V305	V275
FORWARD BERTH/STATE ROOM							
Master head (separate head, separate shower)	STD	-	-	-	-	-	-
Mattress, inner spring	STD	STD	STD	STD	STD	-	-
Mattress, inner spring, adjustable headrest, electric	-	STD	-	-	-	-	-
Private stateroom, forward	STD	STD	OPT	-	-	-	-
Throw pillows, sham package	STD	STD	STD	STD	STD	OPT	OPT
V-berth fitted sheets	STD	STD	STD	STD	STD	-	-
SALON							
Dinette, converts to berth	STD	-	-	-	-	STD	-
Storage, under seat	STD						
Table, adjustable height	STD	-	-	-	-	-	-
MID-CABIN							
Aft berth window, opening with screen	STD	-	STD	STD	STD	-	-
Curtain, aft cabin	-	STD	STD	STD	STD	STD	STD
Head and shower, enclosed	STD	OPT	-	-	-	-	-
Queen-sized mattress	-	-	-	-	-	STD	STD
Sheets, fitted	STD	-	-	-	-	-	-
Sofa, L-shaped, converts to berth	-	STD	STD	STD	STD	-	-
Table	-	-	STD	STD	STD	-	-
Throw pillows, sham package	STD	STD	-	-	-	-	-
Twin berths, oversized with fill-in cushions, fitted sheets	STD	-	-	-	-	-	-
U-shaped seating converts to berth	-	-	STD	STD	STD	-	-
Washer/dryer combination	OPT	OPT	-	-	-	-	-
MASTER HEAD AND SHOWER							
Head, Tecma® sanitation system	STD	-	-	-	-	-	-
Tank level indicators, potable water and waste	STD	-	-	-	-	-	-
MAIN CABIN AND SHOWER							
Countertop, solid surface	-	STD	STD	STD	STD	STD	STD
Fiberglass enclosed stand-up head	-	STD	STD	STD	STD	STD	STD
Gray water system, w/holding tank	OPT						
Head, electric toilet with tank monitor	-	-	-	-	-	STD	OPT
Head, porcelain, VacuFlush® with holding tank	-	STD	STD	STD	STD	STD	-
Head, Tecma® sanitation system	-	STD	-	-	-	-	-
Head, overboard discharge	OPT	OPT	OPT	OPT	OPT	OPT	ОРТ
Power ventilation	-	STD	STD	STD	STD	STD	STD

MODELS	V475	V435	V375	V355	V335	V305	V275
Shower, separate, with acrylic door	-	-	STD	-	-	-	-
Storage, vanity upper and lower	-	STD	STD	STD	STD	STD	STD
Tank level indicators, potable water and waste	-	STD	STD	STD	STD	STD	-
ENGINE, SYSTEMS AND DRIVE							
Batteries	STD	STD	STD	STD	STD	STD	STD
Battery management system	STD	STD	STD	STD	STD	STD	STD
Bilge blower	STD	STD	STD	STD	STD	STD	STD
Dockside power	STD	STD	STD	STD	STD	STD	OPT
Dockside power, cable master	STD	STD	-	-	-	-	-
Engine oil changing system	-	OPT	-	-	-	-	-
Fire extinguishing system	STD	STD	STD	STD	STD	STD	OPT
Gas vapor detector	-	-	STD	STD	STD	STD	STD
Generator	STD	STD	STD	STD	STD	OPT	OPT
Lighted engine compartment	STD	STD	STD	STD	STD	-	-
Water heater package includes water heater and transom shower	STD	STD	STD	STD	STD	STD	OPT
CANVAS							
Bimini top with boot	-	-	-	-	-	-	OPT
Camper canvas	STD	STD	STD	STD	STD	STD	OPT
Cockpit cover	-	-	OPT	OPT	OPT	OPT	OPT
POWER OPTIONS							
Volvo Penta®	-	-	-	-	-	-	300- 380 hp
Volvo Penta® Twin Engine	-	-	220- 320 hp	220- 300 hp	220- 300 hp	220- 270 hp	-
Mercruiser*	-	-	-	-	-	-	300- 380 hp
Mercruiser* Twin Engine	-	-	320 hp	300- 320 hp	300 hp	220- 260 hp	-
Volvo Penta <sup>®</sup> Twin IPS Joystick	600 hp	500- 600 hp	-	-	-	-	-

## CUSTOMER SATISFACTION

TAKING A BOW, AGAIN AND AGAIN

Four Winns® has been recognized by the NMMA for outstanding customer satisfaction in Deckboats, Stern Drive Bowrider Boats and Stern Drive Cuddy and Express Cruisers. An excellent product, backed by a phenomenal network of Professional Marine Retailers, make it possible.

Note: All engines on boats sold in the USA and some sold in Canada must be catalyst engines.





