

2009 CRUISERS

What do you have a passion for?

Passion for Water

Water. It transforms us. It connects us. It inspires us. There are infinite ways in which to enjoy the water, but perhaps none quite so liberating as boating. Four Winns understands your passion for boating, and the fun and freedom it represents. That's why each boat in our line has been thoughtfully designed and meticulously manufactured to fulfill your deepest need – the need for the boundless, infinite possibilities of water.

A passion for water.

Agua. Nos transforma. Nos conecta. Nos inspira. Hay infinitas formas en como disfrutar el agua, pero tal vez no tan libre y excitante como la navegación. Four Winns entiende lo divertido y libre que la navegación representa. Eso es porque cada bote en nuestra línea ha sido atentamente diseñado y meticulosamente fabricado para realizar sus más profundas necesidades – la necesidad por infinitas posibilidades del agua.

Pasion por el agua.

L'acqua. Ci transforma. Ci connette. Ci inspira. Ci sono infiniti modi tramite i quali goderci l'acqua, ma forse nessuno liberatorio ed esilirante come la barca. Four Winns comprende il divertimento e la libertà che la barca rappresenta. Questo è il motivo per cui ogni imbarcazione della nostra gamma è stata meticolosamente progettata e construita per far fronte ad ogni necessità più profonda – al bisogno di infinito, ad infinite possibilità d'acqua.

Passione per l'aqua.

L'eau. Elle nous transforme. Elle nous rapproche. Elle nous inspire. Il existe une infinité de façons de profiter de l'eau et naviguer en est certainement la plus libératrice, la plus enivrante et la plus tonifiante. Four Winns a compris depuis longtemps ce plaisir et cette liberté. Voilà pourquoi chaque bateau est méticuleusement conçu et soigneusement construit, afin d'accomplir vos rêves et vos désirs les plus variés: la recherche de l'espace et de l'infinité de l'eau.

La passion pour la mer.

Wasser. Es verwandelt uns. Es verbindet uns. Es gibt unendlich viele Wege das Wasser zu geniessen, jedoch ist keiner so befreiend und berauschend wie das Bootfahren. Four Winns versteht etwas von dem Spass und der Feiheit, die das Bootfahren darstellt. Jedes Boot aus unserer Produktionslinie wurde sehr gedankenvoll gestaltet und produziert um Ihren Bedürfnissen gerecht zu werden – dem Bedürfnis nach Grenzlosigkeit und uneingeschränkten Möglichkeiten des Wassers.

Leidenschaft fuer das Wasser.





≈ V458

A passion for unlimited possibility...













≈V458





































V458



≈ V378

A passion for discovering ports of call...











₩V378



Passion for Water






















V378



A passion for stolen moments...

















Passion for Water















A passion for sightseeing adventures...













≈V338



Passion for Water













≈ V318

A passion for simple pleasures...











≈V318



Passion for Water













V318



№ V288

A passion for personal style...













≈V288



Passion for Water











V288





TECHNOLOGY IS MAKING BOATING EASIER — AND ISN'T RELAXATION WHAT BOATING IS ALL ABOUT? HERE ARE JUST A FEW OF THE ADVANCEMENTS YOU'LL FIND THROUGHOUT THE FOUR WINNS LINE.

Electronic Vessel Control (EVC) | Utilizing the same technology used in airplanes, EVC by Volvo Penta greatly reduces wiring and connectors for enhanced reliability and ease of operation. The system also provides RPM synchronization, a trip computer, and easier, more efficient servicing and power trim assist. Visit volvo.com/volvopenta.

Digital Throttle and Shift (DTS) | Smooth shifting, precise throttle response and effortless control – everything comes together with DTS by Mercury. Built-in auto synchronizer eliminates need to manage independent engine RPMs. For additional information about DTS, visit www.mercurymarine.com.

Complete Navigation Control | Available navigation packages on V Series cruisers include multifunction displays. There's a GPS multi-mode chartplotter with paper-like chart clarity, an amazingly clear digital fishfinder, radar, and marine weather. The displays are viewable in direct sunlight and have high resolution, waterproof screens.

Autopilot Systems | Enter your destination and press auto! The autopilot holds your precise course for you. The LCD display delivers pilot status, compass heading and more.

SIRIUS Satellite Stereo and Marine Weather | An optional subscription to SIRIUS marine weather will provide you with valuable weather information and forecasting including wind, wave and weather reports – all provided to your boat's navigation display. A 6-month subscription to SIRIUS satellite entertainment is standard.

Battery Management System | An intelligent battery management system is constantly protecting and recharging your batteries automatically, so you'll have the cranking power to start your engine(s).

Environmentally-Friendly Gasoline Engines | Gasoline-fueled stern drive models are available with environmentally-friendly engines which meet California Air Research Board (CARB) emission standards.

Popular Options | Deck sunpads | Florentine cockpit w/teak-look carpet | Cockpit pillows | Stereo remote w/display at transom Teak cockpit table | Underwater lighting | Cockpit television(s) | 6-disc CD changer | Flagpole & holder | Flexiteek or real teak swim platform | Flexiteek or real teak cockpit floor | Navigation packages (varies by model) | AXIUS Drive System (Mercruiser DTS) Hardwood floor in cabin | Private stateroom

Raymarine Four Winns features Raymarine electronics exclusively.



In Style

A passion for being bold...







Pastel Yellow

Sea & Sand Interior Décor Package









Midnight Blue Interior Décor Package

GEL COLORS

Choose from five available exterior colors or all-white – with premium, fade-resistant gel coat.

ACCENT TAPES

An accent tape is available in Classic Navy, Driftwood Tan, Jet Black, True Red, Silver or Copper.

TOP SYSTEMS CANVAS SELECTIONS

The right canvas not only protects your investment, it helps you make the most of your time on the water. Four Winns includes a camper canvas system – standard – on every V Series model. The canvas system includes zip-to-arch camper canvas with color-coded zippers for faster deployment.



The elements show no mercy, which is why Four Winns utilizes Sunbrella® brand fabric, the world leader.

Sunbrella® is a registered trademark of Glen Raven, Inc.



In Command

YOU'RE IN CONTROL WITH JOYSTICK DRIVE CONTROLS.

NOW, THE CONFIDENCE AND CONVENIENCE OF JOYSTICK FUNCTIONALITY IS AVAILABLE TO BOTH STERN DRIVE AND INBOARD CRUISER OWNERS.

These sophisticated systems use a simple joystick device to coordinate the movements of two, independently moving drives. You control the boat's movement with both the direction and pressure of your hand movements. The level of control is amazing, and the ease, simply astounding.

- You can do all your slow-speed maneuvering with the joystick. Move in any direction you wish and it's so easy!
- Twist the top to rotate. Combine it with any other move to compensate for wind or current.
- Push the joystick to port or starboard and your boat goes sideways. Even "impossible" berths are now accessible.

Joystick-controlled propulsion systems are just one example of the many high-tech advancements that make boating today more carefree and enjoyable.

BENEFITS TO BOATERS

₩ BETTER FUEL ECONOMY ₩ ENHANCED ACCELERATION ₩ PRECISE CONTROL ₩ HIGHER TOP SPEED ₩ LESS VIBRATION

₹ TOTAL CONFIDENCE CAR-LIKE HANDLING VIRTUALLY NO FUMES REDUCED SOUND LEVELS INCREASED MANEUVERABILITY















VOLVO PENTA IPS JOYSTICK FOR GASOLINE OR DIESEL INBOARDS

Intelligent software transforms the driver's joystick commands into steering angles, gear shifts and throttle positions. The boat moves precisely as you intend it to – without bow or stern thrusters. This system is so easy to use even novice boaters will soon be clamoring for their turn at the helm. It provides seasoned boaters additional peace of mind and confidence, plus a host of other benefits. For more information visit www.volvo.com/volvopenta.

MERCRUISER AXIUS CONTROL SYSTEM FOR GASOLINE STERN DRIVES

Piloting a stern drive cruiser just got a whole lot easier, thanks to the AXIUS Control system by MerCruiser. Its "docking mode" governs the intensity of the boat's movements, preventing overcompensation or moving the joystick too far. Take the docking challenge at www.mercruiser-axius.com.



V458 Specifications

LOA | BEAM | DEADRISE 49'4" / 15.03 M | 14'0" / 4.27 M | 19°

 DRAFT
 FUEL CAPACITY

 43" / 109 CM
 380 GAL / 1438 L

APPROX. BOAT & ENGINE WEIGHT 30000 LBS / 13600 KG





V378 Specifications

LOA | BEAM | DEADRISE 41'3" / 12.57 M | 12'9" / 3.89 M | 19°

DRAFT | FUEL CAPACITY | 42" / 107 CM | 300 GAL / 1136 L

APPROX. BOAT & ENGINE WEIGHT 19500 TO 20800 LBS / 8850 TO 9440 KG





V358 Specifications

LOA | BEAM | DEADRISE | 37'0" / 11.28 M | 12'0" / 3.66 M | 19°

 DRAFT
 FUEL CAPACITY

 40" / 102 CM
 230 GAL / 871 L

APPROX. BOAT & ENGINE WEIGHT 14500 TO 16500 LBS / 6580 TO 7480 KG





V338 Specifications


LOA | BEAM | DEADRISE | 35'0"/10.67 M | 11'6"/3.51 M | 19°

 DRAFT
 FUEL CAPACITY

 40" / 102 CM
 200 GAL / 757 L

APPROX. BOAT & ENGINE WEIGHT 13560 TO 13600 LBS / 6150 TO 6170 KG






V318 Specifications

LOA | BEAM | DEADRISE | 33'0" / 10.06 M | 10'9" / 3.28 M | 19°

DRAFT FUEL CAPACITY 38" / 97 CM 170 GAL / 644 L

APPROX. BOAT & ENGINE WEIGHT 11360 TO 12100 LBS / 5150 TO 5490 KG





V288 Specifications

LOA | BEAM | DEADRISE | 30'0" / 9.14 M | 9'8" / 2.95 M | 18°

DRAFT | FUEL CAPACITY 38" / 97 CM | 120 GAL / 454 L

APPROX. BOAT & ENGINE WEIGHT 9510 TO 10190 LBS / 4310 TO 4600 KG





Standard Floor Plan

Passion for Water

	1	
1	7	

	V458	V378	V358	V338	V318	V288
HULL AND DECK						
Anchor line locker, w/access lid	STD	STD	STD	STD	STD	STD
- Washdown	STD					
Anchor, stainless steel	STD					
Balsa-cored hull sides and deck	STD	STD	STD	STD	STD	STD
Bow and stern eyes, stainless steel	STD	STD	STD	STD	STD	STD
Bow platform w/anchor roller	STD	STD	STD	STD	STD	STD
Bow rails, welded one-piece, 1 1/4" stainless steel w/LED lights and intermediate lifeline	STD					
Bow rails, welded one-piece, one-inch stainless steel		STD	STD	STD	STD	STD
- w/intermediate lifeline		STD	STD	STD	STD	
Bow thruster			OPT	OPT		
Cleats, stainless steel	6	6	6	6	6	6
Deck hatch(es)	1	3	3	3	3	3
- Forward berth has retractable screen/shade system	STD	STD				
- Retractable screen/shade system			STD	STD	STD	
- Translucent w/screen		STD	STD	STD	STD	STD
Designators, beveled chrome	STD	STD	STD	STD	STD	STD
Dockside inlets						
- Cable	STD	STD	STD	STD	STD	
- Dockside power w/power cable(s)	w/cable master	STD	STD	STD	STD	STD
- Telephone	STD	STD	STD	STD	STD	
- Water	STD	STD	STD	STD	STD	STD
Drain plug, brass-threaded	STD	STD	STD	STD	STD	STD
Engine compartment ventilators	STD	STD	STD	STD	STD	STD
Fiberglass molded deck toe rail	STD	STD	STD	STD	STD	
Flagpole and holder (flag not included)	OPT	OPT	OPT	OPT	OPT	OPT
Gel coat, premium	STD	STD	STD	STD	STD	STD
Gel scheme, Classic Color Band (CCB): classic navy, driftwood tan, jet black, pastel yellow or pastel blue	OPT	OPT	OPT	OPT	OPT	OPT
Gel scheme, tri-tone: driftwood tan w/navy or driftwood tan w/black	OPT		OPT	OPT	OPT	OPT
Gel scheme, two-tone: classic navy, driftwood tan, jet black, pastel yellow or pastel blue	OPT	OPT	OPT	OPT	OPT	
Gel scheme, two-tone: classic navy, true red, driftwood tan, jet black, pastel yellow, pastel blue or all-white						STD
Gel scheme, all white	STD	STD	STD	STD	STD	
Hard top w/multi-color lights	STD	STD				
- w/three skylights	STD					

	V458	V378	V358	V338	V318	V288
Horn, dual trumpet	STD	STD	STD	STD	STD	STD
Light, spot/flood, remote	STD	STD	STD	STD	STD	STD
Meets or exceeds applicable USCG regulations	STD	STD	STD	STD	STD	STD
NMMA certification	STD	STD	STD	STD	STD	STD
Navigation lights	STD	STD	STD	STD	STD	STD
Port lites, stainless steel, opening w/screens	10	6	6	6	6	4
Radar arch, hinged, w/multi-color lights, speakers, wire chase and grab handles			STD	STD	STD	STD
Rub rail, rigid white vinyl w/stainless steel insert	STD	STD	STD	STD	STD	STD
Shower, aft, hot/cold	STD	STD	STD	STD	STD	STD
Skid-resistant swim platform, foredeck, cockpit floor	STD	STD	STD	STD	STD	STD
Skylights, deck (2)	STD					
Stable-Vee® hull			stern drive	STD	STD	STD
Stern assist rail, stainless steel	STD	STD	STD	STD	STD	STD
Sunpads, deck	OPT	OPT	OPT	OPT	OPT	OPT
Swim platform lounge (transom storage)			STD	STD	STD	
Swim platform rail system (accessories optional)		OPT	OPT	OPT	OPT	OPT
Swim platform, aft						
- Courtesy lights, blue	STD	STD	STD	STD	STD	STD
- Extended swim platform	STD					
- Extended swim platform - delete	OPT					
- Extended swim platform, hydraulic lift	OPT					
- Flexiteek	OPT	OPT	OPT	OPT	OPT	OPT
- Ladder, angled, deep-reach, hidden, w/wide-step pads	2	STD	STD	STD	STD	STD
- Real teak	OPT	OPT	OPT	OPT	OPT	OPT
- Ski tow, stainless steel						STD
- Skid-resistant surface	STD	STD	STD	STD	STD	STD
- Storage tubs	2	2	2			
Swim seat, transom		OPT				
Table w/mount, transom	OPT					
Thru-hull fittings, stainless steel	STD	STD	STD	STD	STD	STD
Transom door, walk-thru, acrylic	STD	STD	STD	STD	STD	STD
Transom grill, electric	STD					
Transom storage locker	STD	STD	STD	STD	STD	STD
- Dockline storage	STD	STD	STD	STD	STD	STD
- Fender storage	STD	STD	STD	STD	STD	

	V458	V378	V358	V338	V318	V288
Transom systems locker	STD	STD	STD	STD	STD	
Trim tabs	STD	STD	STD	STD	STD	STD
Underwater lighting	OPT	OPT	OPT	OPT	OPT	
Walk-around deck, skid-resistant	STD	STD	STD	STD	STD	
Windlass w/foot controls and rope, chain and anchor	STD	STD	STD	STD	STD	STD
Windlass, upgrade, 800 Maxwell			OPT	OPT	OPT	
Windshield w/walk-thru		STD	STD	STD	STD	STD
- Linked windshield locks		STD	STD	STD	STD	STD
- Magnetic catch		STD	STD	STD	STD	STD
- Stainless steel supports		STD	STD	STD	STD	STD
- Windshield header, stainless steel		STD	STD	STD	STD	OPT
Windshield, sliding center vent	STD					
COCKPIT						
Air conditioning, 16,000 BTU	2					
Aquaflex™ vinyl	STD	STD	STD	STD	STD	STD
Battery management system w/separate engine start and ship's system circuits, includes battery posts		STD	STD	STD	STD	STD
Beverage holders, stainless steel	STD	STD	STD	STD	STD	STD
Courtesy light(s), blue	STD	STD	STD	STD	STD	STD
Engine compartment, insulated						
- Day hatch	STD	STD				
- Diamond-plated flooring	STD	STD				
- Engine hatch, electric lift	STD	STD	STD	STD	STD	STD
- Lighted	STD	STD	STD	STD	STD	
Fiberglass liner, self-bailing	STD	STD	STD	STD	STD	STD
Flooring, Flexiteek	OPT	OPT	OPT	OPT	OPT	
Flooring, carpet, lay-in	STD	STD	STD	STD	STD	STD
Flooring, real teak	OPT	OPT	OPT	OPT	OPT	
Interior, Florentine w/teak look carpet	OPT	OPT	OPT	OPT	OPT	OPT
Pillows, cockpit	OPT	OPT	OPT	OPT	OPT	OPT
Receptacle, 110 VAC (220 VAC international)	STD	STD	STD	STD	STD	STD
Refreshment center	STD	STD	STD	STD	STD	STD
- Blender	STD	STD				
- Cooler, removable 36-quart						STD
- Countertop, solid surface	STD	STD	STD	STD	STD	STD
- Icemaker (1) & Refrigerator (1)	STD	STD				

	V458	V378	V358	V338	V318	V288
- Refrigerator or icemaker (choice)			STD	STD	STD	
- Sink	STD	STD	STD	STD	STD	STD
- TV cable outlet		STD	STD	STD	STD	
- Trash receptacle(s)	STD	STD	STD	STD	STD	STD
Seating						
- Adjustable driver's seat	STD	STD	STD	STD	STD	STD
- Cushion, aft fill-in		STD	STD	STD	STD	OPT
- Double wide helm w/flip-up bolsters	STD	STD	STD	STD	STD	STD
- Map pockets	STD	STD	STD	STD	STD	STD
- Port dinette, converts to lounge	STD					
- Port lounge		STD	STD	STD	STD	STD
- Power adjustment - driver's seat	STD		STD			
- U-shaped stern seating	STD	STD	STD	STD	STD	STD
Ship's bell	STD					
Storage						
- Beneath aft seat	STD	STD	STD	STD	STD	
- Beneath armrest	STD	STD	STD	STD	STD	STD
- Beneath helm seat	STD	STD	STD	STD	STD	STD
- Beneath port lounge	STD	STD	STD	STD	STD	STD
- Sidewall	STD	STD				
Table w/mount		STD	STD	STD	STD	STD
Table, teak wood	STD	OPT	OPT	OPT	OPT	
Windshield shade	OPT					
Windshield wiper, port and starboard	STD	STD	STD	STD	STD	STD
HELM						
Compass	STD	STD	STD	STD	STD	STD
Controls, dual binnacle w/tilt/trim switches						STD
Controls, dual binnacle, electronic w/IPS Joystick	STD	STD				
Controls, dual binnacle, electronic			STD	STD	STD	
Dash, includes space for electronics	STD	STD	STD	STD	STD	STD
Emergency start remote switch	STD	STD	STD	STD	STD	
Helm cover, canvas	STD	STD	STD	STD	STD	STD
Instrument panel, charcoal (turned titanium - 378)	STD	STD	STD	STD	STD	STD
Instrumentation, Faria, fog-resistant w/polished stainless steel bezels						
- Fuel gauges		2	2	2	2	2

9	
100	
Sim	
5	
15	
\ \w	
1,500	
1	
1	
CONTRACTOR OF THE PARTY.	
-	
11/2	

011	V458	V378	V358	V338	V318	V288
- Oil pressure gauges		2	2	2	2	2
- Tachometer(s) w/hour meter		2	2	2	2	2
- Temperature gauges		2	2			_
- Trim gauges (stern drive)			STD	STD	STD	STD
Volt meters Instrumentation, Volvo Penta Electronic Vessel Control (2), including fuel level, oil pressure, tachometer, hour meter,	STD	2	2	2	2	2
temperature, voltage and fuel flow Navigation Package w/DSM 30 digital depth sounder	OPT	OPT	OPT	OPT	OPT	OPT
	OFT	INCL	INCL	INCL	INCL	INCL
- C80 GPS/chart plotter - E Series Upgrade (includes E80 display & SR100 SIRIUS Satellite Marine Weather)		OPT	OPT	OPT	OPT	INCL
- E120 GPS/chart plotter (2)	OPT					
- Radar w/2kw Raydome			INCL	INCL	INCL	OPT
- Radar w/4kw Raydome		INCL				
- Radar w/4kw HD open array	INCL					
- RayMarine VHF-218 [CE VHF radio is RayMarine 218E]	INCL	INCL	INCL	INCL	INCL	INCL
- ST70 Autopilot (358 inboard only)	INCL	INCL	OPT			
- SIRIUS Satellite Marine Weather	SR100	SR50	SR50	SR50	SR50	SR50
Receptacle/charger 12 VDC at helm	2	2	1	1	1	1
Steering wheel, deluxe, tilt	STD	STD	STD	STD	STD	STD
VHF radio						OPT
ENGINE / SYSTEMS / DRIVE						
Axius Drive System (requires Merc DTS Engine)			OPT	OPT	OPT	OPT
Axius Drive System Premier (requires Merc DTS Engine)			OPT	OPT		
Battery charger, converter	60 AMP	50 AMP	40 AMP	30 AMP	30 AMP	20 AMP
Battery(ies)	STD	STD	STD	STD	STD	STD
Bilge blower(s)	STD	STD	STD	STD	STD	STD
Bilge pumps, automatic	2	2	2	2	2	2
Color-coded wiring w/chafe protection	STD	STD	STD	STD	STD	STD
Fire extinguishing system	STD	STD	STD	STD	STD	OPT
Gas vapor detector		STD	STD	STD	STD	STD
Generator, diesel	9kw	9kw	6kw		6kw	OPT
- Delete					OPT	
Generator, gas		7.3kw	5kw	5kw	5kw	OPT
- Delete				OPT	OPT	
Lighted engine compartment	STD	STD	STD	STD	STD	
Power trim and tilt			STD	STD	STD	STD

	V458	V378	V358	V338	V318	V288
Prop(s), stainless steel			STD	STD	STD	STD
Props, Nibral	STD	STD	inboard			
Shore power galvanic isolator	STD	STD	STD	STD	STD	STD
Spare shaft w/coupler and propellers - inboards		OPT	OPT			
Twin fuel tanks w/fuel selector valves	STD	STD	STD	STD	STD	STD
Water heater	20 gal / 76 L	20 gal / 76 L	10.5 gal / 40 L	10.5 gal / 40 L	10.5 gal / 40 L	6 gal / 23 L
ENTERTAINMENT						
Bose® surround sound system	STD					
CD changer, 6 disc		STD	STD	OPT	OPT	OPT
SIRIUS satellite stereo system w/6-month subscription	STD	STD	STD	STD	STD	STD
Satellite TV System, KVH	OPT	OPT				
Speakers, Sony®	STD	STD	STD	STD	STD	STD
Stereo remote w/display at helm		STD	STD	STD	STD	STD
Stereo remote w/display at transom	STD	STD	OPT	OPT	OPT	OPT
Stereo upgrade (includes Kicker® amplifier and 10" subwoofer)	STD	STD	STD	STD	STD	OPT
Stereo, Sony® AM/FM/CD player	STD	2	2	2	2	STD
TV, flatscreen and DVD player, cabin	STD	STD	STD	STD	STD	STD
TV, flatscreen and DVD player, mid-cabin	STD		OPT	OPT	OPT	
TV, flatscreen, V-berth	STD	STD				
TV, flatscreen, V-berth (standard w/private stateroom option)			STD	STD	STD	
Television, flat screen w/DVD player, cockpit (located at refreshment center, raises electrically)	OPT					
Television, flat screen w/DVD player, cockpit (port dash)	OPT					
Television, flat screen, cockpit		OPT	OPT	OPT	OPT	
Transom speakers (2)	STD					
iPod®-ready/MP3 ports, cabin and helm	STD	STD	STD	STD	STD	STD
CABIN						
Air conditioning/heating	12,000 BTU (2)	16,000 BTU	14,000 BTU	12,000 BTU	10,000 BTU	OPT
Battery management system	STD					
CO (carbon monoxide) monitor	STD	STD	STD	STD	STD	STD
Cabin door, acrylic w/screen	STD	STD	STD	STD	STD	STD
Cabin entry	centered	port	centered	centered	centered	centered
Cabin height (maximum)	6′6″ / 1.98 m	6′5″ / 1.96 m	6′4″ / 1.93 m	6′8″ / 2.03 m	6'5" / 1.96 m	6′3″ / 1.91 m
Cabin panel, 110 VAC (220 VAC, International)	220/110 VAC	STD	STD	STD	STD	STD
Central vacuum	STD	STD	STD	OPT		

	V458	V378	V358	V338	V318	V288
Fiberglass liner	STD	STD	STD	STD	STD	STD
Flooring, carpet, lay-in	STD	STD	STD	STD	STD	STD
Flooring, true hardwood	OPT		OPT	OPT	OPT	
Galley freezer (exchange for one refrigerator)		OPT				
Headliner, easy clean	STD	STD	STD	STD	STD	STD
Interior décor choices: black & tan, midnight blue or sea & sand	OPT	OPT	OPT	OPT	OPT	OPT
Lighting	STD	STD	STD	STD	STD	
- Courtesy floor lighting	STD	STD	STD	STD		
- Multi-zone lighting system	STD	STD	STD	STD	STD	
Receptacle(s), 110 VAC (220 VAC international) 12 VDC	5	3	3	2	3	1
Telephone jack connection	STD	STD	STD	STD	STD	
GALLEY						
Cabinetry, woodgrain w/positive latch system and upper/lower, enclosed	STD	STD	STD	STD	STD	STD
Coffee maker	STD	STD	STD	STD	STD	
Countertop, solid surface, with sink and cover/cutting board	STD	STD	STD	STD	STD	STD
Flooring, true hardwood	STD	STD	STD	STD	STD	
Lighting, under cupboard		STD	STD	STD	STD	STD
Microwave, 110 VAC (220 international)	STD	STD	STD	STD	STD	STD
Receptacle(s), 110 VAC (220 international), 12 VDC	2	1	1	1	1	1
Refrigerator, dual voltage, 110 VAC & 12 VDC (220 VAC international)		2	1	1	1	1
Refrigerator/freezer, dual voltage, 110 VAC, 12 VDC (220 VAC international)	STD					
Stove, alcohol/electric, flush-mounted					OPT	OPT
Stove, electric, flush-mounted	two- burner	two- burner	two- burner	two- burner	two- burner	one- burner
Trash receptacle	STD	STD	STD	STD	STD	STD
HEAD AND SHOWER						
Deck hatch		STD				
Door, woodgrain, locking	STD	STD	STD	STD	STD	STD
Fiberglass enclosed stand-up head	STD	STD	STD	STD	STD	STD
- Separate shower		STD	STD	STD		
Gray water system, w/holding tank	OPT	OPT	OPT	OPT	OPT	OPT
Head, overboard discharge (includes direct overboard discharge interlock switch)	OPT	OPT	OPT	OPT	OPT	OPT
Head, porcelain, VacuFlush® w/holding tank		STD	STD	STD	STD	STD
Head, Tecma sanitation system	STD					

	V458	V378	V358	V338	V318	V288
Lighting, overhead	STD	STD	STD	STD	STD	STD
Mirror	STD	STD	STD	STD	STD	STD
Port lite, opening w/screen	STD	STD	STD	STD	STD	STD
Power ventilation	STD	STD	STD	STD	STD	STD
Receptacle, 110 VAC (220 VAC international)	STD	STD	STD	STD	STD	STD
Sink, stainless in solid surface countertop	STD					
Sink w/solid surface countertop			STD	STD	STD	STD
Sink w/solid surface countertop, glass bowl, raised		STD				
Storage						
- Vanity, upper and lower	STD	STD	STD	STD	STD	
Sump pump, shower	STD	STD	STD	STD	STD	STD
Tank level indicators, potable water & waste	STD	STD	STD	STD	STD	OPT
Towel rack	STD	STD	STD	STD	STD	STD
Vanity mirror	STD	STD	STD	STD	STD	STD
MID-CABIN OR MID-CABIN STATEROOM						
Berth access, wide-opening			STD	STD	STD	STD
Head & shower, enclosed (see Head & shower of 458)	STD					
Lighting, overhead	STD	STD	STD	STD	STD	
Mirror	STD	STD	STD	STD	STD	STD
Privacy curtain		STD	STD	STD	STD	STD
Private stateroom, mid-cabin	STD		OPT			
- Twin berths, oversized, w/fill-in cushion, fitted sheets	STD					
- Workstation/desk/dresser w/drawers	STD					
Receptacle, 110 VAC	STD	STD	STD	STD	STD	STD
Sheets, fitted	STD					
Sofa, converts to berth, electric		STD				
Storage						
- Beneath cushions	STD	STD	STD	STD	STD	
- Beneath steps w/drawers		STD				
- Hanging locker						STD
- Hanging locker, cedar-lined, w/adjustable shelves		STD	STD			
- Hanging locker, cedar-lined	STD			STD	STD	
- Overhead			STD	STD	STD	STD
- Sidewall cabinet					STD	STD



	V458	V378	V358	V338	V318	V288
Throw pillows, sham package	STD	STD	STD	STD	STD	STD
U-shaped seating, converts to berth			STD	STD	STD	
Washer & dryer combo	OPT					
Window, opening w/screen		STD	STD	STD	STD	STD
FORWARD BERTH / STATEROOM						
Lighting, overhead	STD	STD	STD	STD	STD	STD
Mattress, inner spring (V-berth)	STD	STD	STD	STD	STD	
Private stateroom, forward	STD	STD	OPT	OPT	OPT	
Storage						
- Beneath cushions	STD	STD	STD	STD	STD	
- Hanging locker, cedar-lined	STD	STD	STD	STD	STD	
Throw pillows, sham package	STD	STD	STD	STD	STD	STD
V-berth fitted sheets	STD	STD	STD	STD	STD	
V-berth mirror	STD	STD	STD	STD	STD	STD
SALON						
Blinds	STD					
Dinette	STD	STD	STD	STD	STD	STD
- Converts to berth	STD	STD	STD	STD	STD	
- Ottomans, 2, movable		STD				
- Table, adjustable height, power assist	STD					
- Table, adjustable size		STD	STD	STD	STD	
- Under seat storage	STD	STD	STD	STD	STD	STD
Lighting, overhead	STD	STD	STD	STD	STD	
MASTER HEAD AND SHOWER / 458						

MASTER HEAD AND SHOWER / 458

Fiberglass enclosed stand-up head • Head, Tecma sanitation system • Lighting, overhead • Mirror • Port lite, opening w/screen
• Power ventilation • Receptacle, 110 VAC (220 VAC international) • Sink and vanity w/solid surface countertop • Storage including vanity, upper and lower • Sump pump, shower • Tank level indicators, potable water & waste • Towel rack • Vanity mirror

Separate private shower: Locking woodgrain door, Overhead lighting, Mirror, Port lite opening w/screen, Power ventilation, Teak floor, seat and shelf . Door, woodgrain, locking

TRAILER AND STORAGE						
Wood storage/shipping cradle	OPT	OPT	OPT	OPT	OPT	OPT
Special order trailers are available					OPT	OPT
CANVAS						
Camper canvas w/stainless steel hardware	STD	STD	STD	STD	STD	STD
- Attaches to hard top/radar arch w/track	STD	STD	STD	STD	STD	STD
- Colors: classic navy, driftwood tan, or jet black	STD	STD	STD	STD	STD	STD
CUSTOMER CARE						
Winning Edge Owner Protection Plan	STD	STD	STD	STD	STD	STD

	V458	V378	V358	V338	V318	V288
Volvo Penta Twin D3-190/DPS 190 hp					+	+
Volvo Penta Twin 4.3 GXi/DP 225 hp						+
Volvo Penta Twin D4-260/DPH 260 hp			+			
Inboard - Volvo Penta Twin D4-260 260 hp			+			
Volvo Penta Twin 5.0 GXi/SX 270 hp [†]						+
Volvo Penta Twin 5.0 GXi/DP 270 hp†						+
Volvo Penta Twin 5.0 GXi/DP EVC 270 hp [†]					+	+
Volvo Penta Twin 5.7 Gi/DP EVC 300 hp†				+	+	
Volvo Penta Twin 5.7 GXi/DP EVC 320 hp [†]			+	+		
Volvo Penta Twin IPS 500 w/ Joystick		+				
Volvo Penta Twin IPS 550G w/ Joystick		+				
Volvo Penta Twin IPS 600 w/ Joystick	+					
MerCruiser Twin 5.0 MPI/Bravo III 260 hp						+
MerCruiser Twin 5.0 MPI/Bravo III DTS 260 hp					+	+
MerCruiser Twin 5.0 MPI/Bravo III SeaCore 260 hp						+
MerCruiser Twin 5.0 MPI/Bravo III DTS SeaCore 260 hp					+	+
MerCruiser Twin 350 MPI/Bravo III DTS 300 hp [†]				+	+	
MerCruiser Twin 350 MPI/Bravo III DTS SeaCore 300 hp [†]				+	+	
Inboard - MerCruiser Twin MX 6.2 DTS 320 hp			+			
MerCruiser Twin 377 MPI/Bravo III DTS 320 hp			+	+		
MerCruiser Twin 377 MPI/Bravo III DTS SeaCore 320 hp			+	+		
Inboard - Crusader Twin 6.0 MPI 375 hp			+			

CUSTOMER SATISFACTION TAKING A BOW, AGAIN AND AGAIN

Four Winns has been recognized by the NMMA for outstanding customer satisfaction in Deckboats, Stern Drive Bowrider Boats and Stern Drive Cuddy and Express Cruisers. An excellent product, backed by a phenomenal network of Professional Marine Retailers, make it possible.



Four Winns Extra Value Standard Features are highlighted in BLUE throughout these listings. For the most up-to-date standards and options, visit our website www.fourwinns.com.

Due to updates and changes in product content including new equipment offerings, please refer to www.fourwinns.com for current availability of features and options. Please note that some standards and options, primarily electronics, are not available outside North America. Please check with your Professional Marine Dealer for complete details.

[†] Catalyst engine – special order only.





An important note about the information in this booklet: Every effort has been made to ensure that this catalog includes complete and accurate information. However, since the time of printing, some information may have been revised. Also some equipment shown within this brochure is available at extra cost.

Since we do reserve the right to make changes at any time, without notice, in prices, colors, equipment, specifications, and models, we suggest that you check with your Four Winns Professional Marine Dealer for complete and up-to-date information. Please respect the marine environment, be courteous to others on the water and follow the rules of safe boating. Four Winns and Stable-Vee are registered trademarks of Genmar IP LLC.