




This book is for boaters. For dreamers. And for doers. For those whose hearts beat faster just a little, whose breathing quickens just a little, thinking about being out there.

Out there, time slows. Pressures evaporate. Memories grow. Out there, you find life. Or rather, life finds you.

Call it a passion. An obsession. A yearning. But if you're holding this book and longing for what it represents, then you know. Deep within your being, you know.

The people who build Four Winns cruisers understand this. Out there, typical will never do. Detailed craftsmanship. Choice materials. Designed elegance. You're about to experience the best we've ever offered.

Because that's what it takes to fully savor being out there. We understand.



# elegance.








## **S** FOUR WINNS

We've translated our heart and soul into images and words. We hope it inspires.

To fully appreciate all that we've put into the Four Winns cruiser line, visit your Four Winns Cruiser Dealer. There, you can touch, sense, enjoy.

CONTENTS	V475	V435	V375	V355	V335	V3O5	DETAILS
	04	10	16	20	24	28	32







Volvo Penta<sup>™</sup> IPS Joystick

Cockpit air conditioning/heating

Refreshment center w/ice maker and refrigerator

Power helm seat w/individual bolsters

Windlass with stainless steel anchor

Remote control spotlight

Deck sunpads w/headrests and cabana top

LOA: 49'4"/15.03 m

Beam: 14'0"/4.27 m

Fuel Capacity: 380 gal/1,438 liters

Deadrise: 19°

Draft static: 43"/109 cm

Max. Capacity: Yacht

Approx. Boat & Engine Weight: 30,000 lbs/11,800 kg











Multi-zone cabin air conditioning/

Three TVs in living area

Bose® surround sound system

Microwave, coffee maker, stove

Full-size refrigerator

Central vacuum system

Sliding acrylic door with screen

Main salon | settee converts to berth | galley | main salon with view of mid-cabin













Innerspring mattress, forward stateroom

Pocket-style door, forward stateroom

Separate shower/head, forward stateroom

Private stateroom aft with dedicated head

Mid-cabin bunks convert to full-width bed

Optional washer/dryer

Forward private stateroom | master head | master shower | mid-cabin | mid-cabin washer/dryer/storage | mid-cabin head and shower











Volvo Penta<sup>™</sup> IPS Joystick

Electric hardtop w/walk-thru

Cockpit grill, refrigerator & ice maker

Helm seats w/individual bolsters

Deck sunpads w/headrests and cabana top

Remote control spotlight

Shore power Cablemaster™ system

LOA: 43'6"/13.3 m

Beam: 13'4"/4.07 m

Fuel Capacity: 300 gal/1,130 liters

Deadrise: 19°

Draft-static: 44"/112 cm

Max. Capacity: Yacht

Approx. Boat & Engine Weight: 26,000 lbs/12,700 kg











Overhead sky lights & large hull windows

Multi-zone cabin air conditioning/heating

Three TVs in living area

Bose® surround sound system

Microwave, coffee maker, stove

Full-size sofa converts to berth

Central vacuum system

Removable carpet over fiberglass liner

Salon and galley | salon w/view of stairs | doors to private forward stateroom | galley











Inner spring mattress forward w/adjustable headrest

Cedar-lined hanging locker

Dual access to forward head

Atrium skylight w/privacy shade

Sliding mid-cabin pocket doors, optional

Separate head/shower, mid-cabin, optional

Forward private stateroom | mid-cabin | mid-cabin head/shower/optional washer and dryer | master head











Standard hardtop w/camper canvas

Stainless steel windshield header

Electronic shift & throttle controls

Available with Volvo Penta<sup>™</sup> Joystick or MerCruiser Axius<sup>™</sup>

Transom lounge seat

Deck sunpads

Cockpit ice maker or refrigerator

Generator

LOA: 37'0"/ 11.28 m

Beam: 12'0"/ 3.66 m

Fuel Capacity: 230 gal/871 liters

Deadrise: 19°

Draft Down: 40"/102 cm

Max. Capacity: Yacht

Approx. Boat & Engine Weight: 14,500 – 16,500 lbs 6,580 – 7,480 kg











Sliding cabin door w/screen

Inner spring mattress, forward

Dual stereo systems


Central vacuum system

Air conditioning/heating

Removable carpet over fiberglass liner

Optional private staterooms

Forward berth main salon | galley | main salon and mid-cabin | head w/separate shower













St St

Standard hardtop w/camper canvas

Stainless steel windshield header

Electronic shift & throttle controls

Available with Volvo Penta<sup>™</sup> Joystick or MerCruiser Axius<sup>™</sup>

Transom lounge seat

Deck sunpads

Cockpit ice maker or refrigerator

Generator

LOA: 35'0"/10.67 m

Beam: 11'6"/3.51 m

Fuel Capacity: 200 gal/757 liters

Deadrise: 19°

Draft Down: 40"/102 cm


Max. Capacity: Yacht

Approx. Boat & Engine Weight: 13,300 – 13,850 lbs

6,030 - 6,280 kg











Sliding cabin door w/screen

Inner spring mattress, forward

Optional private stateroom

Dual stereo systems

Central vacuum system

Cedar-lined lockers

Removable carpet over fiberglass liner

Air conditioning/heating

Forward berth and main salon | galley | salon sofa | mid-cabin seating | head w/shower













Standard hardtop w/camper canvas

Stainless steel windshield header

Electronic shift & throttle controls

Available with Volvo Penta™ Joystick or

MerCruiser Axius<sup>™</sup>

Spotlight

Deck sunpads

Cockpit ice maker or refrigerator

Generator

LOA: 33'0"/10.1 m

Beam: 10'9"/3.28 m

Fuel Capacity: 170 gal/644 liters

Deadrise: 19°

Draft Down: 38"/97 cm

Max. Capacity: Yacht

Approx. Boat & Engine Weight: 11,900 - 12,350 lbs

5,400 - 5,600 kg











Sliding cabin door with screen

Forward inner spring mattress

Removable cabin carpet

Cedar-lined locker


Optional private stateroom

Flatscreen TV

Hatches w/built-in screens and privacy shades

Air conditioning/heating

Forward berth and main salon | galley | main salon dining table | main salon mid-cabin | head w/shower













Full size hardtop w/camper canvas

Cockpit galley w/refrigerator, stove and optional grill

Rear seating converts to sunpad

Available with Volvo Penta do Joystick or MerCruiser Axius do Truiser Axi

Available w/cockpit air conditioning/ heating LOA: 30'5"/9.27 m

Beam: 10'2"/3.10 m

Fuel Capacity: 120 gal/454 liters

Deadrise: 18°

Draft Down: 40"/102 cm


Max. Capacity: Yacht

Approx. Boat & Engine Weight: 10,300 – 10,800 lbs 4,670 – 4,900 kg

The V3O5 is available w/optional extended height windshield (shown at left) or standard windshield w/hard top (below).













Forward berth w/adjustable headrest

Breakfast galley w/sink & refrigerator

Dinette converts to full-width lounge

Queen inner spring mattress, mid-cabin

Sleeping accommodations for 6 people

Optional private stateroom, aft

Large hullside windows

Forward berth and main salon | breakfast galley | salon dinette converted to berth | mid cabin | head w/shower













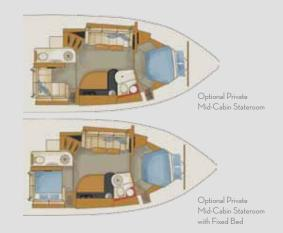








Standard Floor Plan


































Standard Floor Plan



Optional Private Stateroom



### COMFORT, STYLE & VALUE



#### **DOCKING MADE EASY**

Joystick piloting is now available on a variety of the Four Winns® models as standard or optional equipment. This powerful technology is designed to solve boating's biggest challenge – docking – by letting you move the boat sideways, at an angle or in a circle, all with a simple twist of the wrist.

For more information, visit www.joystickboatcontrol.com or www.volvopenta.com.

#### **GEL COLORS**

Depending on model, your gel color selections may include all-white or optional two-tone, Classic Color Band or Tri-Tone (ask your Dealer for applicable options)



#### **ACCENT TAPES**

Tape or gel accent stripes are also available; availability varies by model.

\* Rattan shown on Tri-Tone only.








Aqua Interior Décor Package

### **BEDDING SELECTION**

Choose the Neutral or Aqua interior package to give your V series cabin interior a tasteful, timeless ambience.

#### **CANVAS TOPS**

A custom-fit, color-matched Sunbrella cockpit cover (305-375) protects your investment and helps you make the most of your time on the water.



explore.

live.

